



# 8820 Series Panel Mounted Pressure Control Valves

0.75 U.S. gpm (2,8 L/min) and 1.5 U.S. gpm (5,7 L/min) nominal; 5000 psi (350 bar)

These direct-spring acting valves can be used for basic safety relief in low-flow applications or for remote control of larger pilot-operated valves in a circuit.

## **SPECIFICATIONS**

#### **Rated Flow**

Size 01 for Remote Pressure Control:

Nominal, 0.75 U.S.gpm (2,8 L/min); Maximum, 1.0 U.S. gpm (3,8 L/min)

Size 02 for Safety Relief:

Nominal, 1.5 U.S. gpm (5,7 L/min); Maximum, 2.5 U.S. gpm (9,5 L/min)

## **Rated Pressure**

All models, 5000 psi (350 bar)

### **Pressure Adjustment**

Standard Pressure Range: 100 to 3000 psi (7 to 210 bar) HP Option:

100 to 5000 psi (7 to 350 bar) LP Option:

50 to 1000 psi (4 to 70 bar) LLP Option:

40 to 500 psi (3 to 35 bar)

Pressure is manually set by turning the maximum pressure adjustment (standard knurled knob or optional handwheel). Turning clockwise increases pressure. The setting is held by a locknut.

An optional cam operated version is available. Refer to the installation drawing and *"Typical Model Code"* on reverse side.

## PRESSURE DROP ( $\Delta P$ )

Size	Flow		$\Delta \mathbf{P}^{}$	
	U.S. gpm	L/min	psi	bar
01	0.75	2,8	350	24
	1.00	3,8	400	28
02	1.50	5,7	600	41
	2.50	9,5	1100	76

① Crack to full flow at 3000 psi (210 bar).

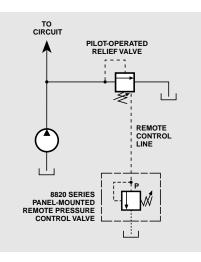


8820 Series Standard Knurled Knob

## **REMOTE PRESSURE CONTROL**

The 01 Size valve can be used as a remote pressure source to control larger pilot-operated valves.

The pressure setting for the main valve should be adjusted 5% higher than the pressure setting for the 8820 valve, to prevent interaction between the valves.



## **APPLICATION NOTES**

Mounting

Orientation: Unrestricted for all models.

#### **Standard Seals**

Fluorocarbon (Viton® or Fluorel®)

#### Fluid Recommendations Viscosity:

50 to 1500 SUS (7 to 325 cSt) Temperature Range: -20° to +200° F (-29° to +93° C.)

## Filtration

Use filtration to provide fluid which meets ISO cleanliness level 19/17/14 (ISO Code 4406) or cleaner.

## Installation And Dimensions

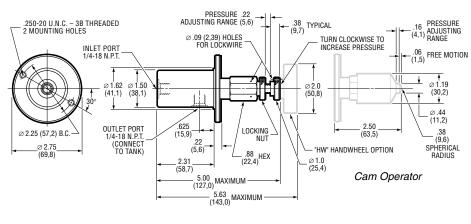
The drawing shows the standard knurled knob pressure adjustment with the "HW" handwheel option printed in gray.

The "CO" cam operator option is also printed in gray.

Dimensions are shown in inches (millimeters in parentheses) and are nominal.

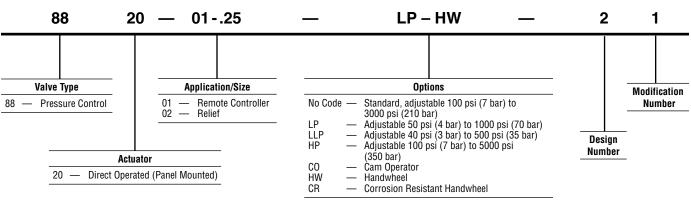
Weight (Mass)

1.2 lb (0,5 kg)



8820 Series Pressure Control

# **Typical Model Code**



For more information visit our web site: www.dynexhydraulics.com

## **USA Headquarters**

Dynex/Rivett Inc. 770 Capitol Drive Pewaukee, WI 53072 U.S.A. Tel: 262-691-2222 FAX: 262-691-0312 E-mail: sales@dynexhydraulics.com

#### **Power Units & Systems**

Dynex/Rivett Inc. 54 Nickerson Road Ashland, MA 01721 U.S.A. Tel: 508-881-5110 FAX: 508-881-6849 E-mail: ashland@dynexhydraulics.com

#### **European Sales**

Dynex/Rivett Inc. Unit C5 Steel Close, Little End Road, Eaton Socon, Huntingdon, Cambs. PE19 8TT United Kingdom Tel: +44 (0) 1480 213980 FAX: +44 (0) 1480 405662 E-mail: sales@dynexhydraulics.co.uk